

# **Technical data sheet** Throughbeam photoelectric sensor receiver

Part no.: 50117930

LE28/4P-M12



### Contents

- Technical data
- Dimensioned drawings
- Electrical connection
- Diagrams
- Operation and display
- Suitable transmitters
- Part number code
- Notes
- Further information
- Accessories







## **Technical data**



#### Basic data

Series	28
Operating principle	Throughbeam principle
Device type	Receiver

### **Optical data**

Operating range	0 10 m
Operating range	Guaranteed operating range
Operating range limit	Typical operating range
	,, , , , , , , , , , , , , , , , , , ,
Operating range limit	0 15 m

### **Electrical data**

	Polarity reversal protection
	Short circuit protected

## Performance data

r en ormance data	
Supply voltage U <sub>B</sub>	10 30 V, DC, Incl. residual ripple
Residual ripple	0 15 %, From U <sub>B</sub>
Open-circuit current	0 15 mA

### Outputs

Number of digital switching outputs 2 Piece(s)

### **Switching outputs**

Voltage type	DC
Switching current, max.	100 mA
Switching voltage	high: ≥(U <sub>B</sub> -2.5V)
	low: ≤ 2.5 V

#### Switching output 1

Assignment	Connection 1, pin 4	
Switching element	Transistor, PNP	
Switching principle	Light switching	

## Switching output 2

Assignment	Connection 1, pin 2
Switching element	Transistor, PNP
Switching principle	Dark switching

#### Time behavior

Switching frequency	500 Hz
Response time	1 ms
Readiness delay	300 ms

#### Connection

#### Connection 1

Function	Signal OUT
	Voltage supply
Type of connection	Connector
Thread size	M12
Туре	Male
Material	Plastic
No. of pins	4 -pin
Encoding	A-coded

#### **Mechanical data**

Dimension (Mod II ad I)	45 40 5
Dimension (W x H x L)	15 mm x 46.5 mm
Thread size	M18
Length	31.8 mm
Housing material	Plastic
Plastic housing	ABS
Lens cover material	Plastic
Net weight	25 g
Housing color	Black
	Red

### **Operation and display**

Type of display	LED
Number of LEDs	2 Piece(s)

#### **Environmental data**

#### Certifications

Degree of protection	IP 67
Protection class	III
Certifications	c UL US
Standards applied	IFC 60947-5-2

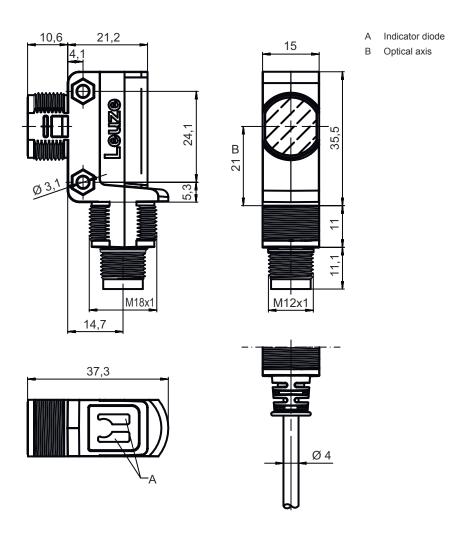
#### Classification

Customs tariff number	85365019
ECLASS 5.1.4	27270901
ECLASS 8.0	27270901
ECLASS 9.0	27270901
ECLASS 10.0	27270901
ECLASS 11.0	27270901
ECLASS 12.0	27270901
ECLASS 13.0	27270901
ECLASS 14.0	27270901
ETIM 5.0	EC002716
ETIM 6.0	EC002716
ETIM 7.0	EC002716
ETIM 8.0	EC002716
ETIM 9.0	EC002716

## **Dimensioned drawings**

Leuze

All dimensions in millimeters

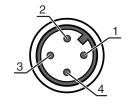


## **Electrical connection**

### **Connection 1**

Function	Signal OUT
	Voltage supply
Type of connection	Connector
Thread size	M12
Туре	Male
Material	Plastic
No. of pins	4 -pin
Encoding	A-coded

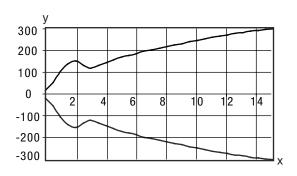
Pin	Pin assignment
1	V+
2	OUT 2
3	GND
4	OUT 1



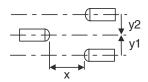
## **Diagrams**



## Typ. response behavior



- Distance [m]
- Misalignment [mm]



## **Operation and display**

LED	Display	Meaning
1	Green, continuous light	Operational readiness
2	Yellow, continuous light	Light path free
	Yellow, flashing	No function reserve

## Suitable transmitters

Part no.	Designation	Article	Description
50117928	LS28/9D-M12	Throughbeam photoelectric sensor transmitter	Special version: Deactivation input Operating range limit: 0 15 m Light source: LED, Red Supply voltage: DC Deactivation inputs: 2 Piece(s) Connection: Connector, M12, Plastic, 4 -pin

## Part number code

Part designation: AAA28D-E.F/GG-HH

AAA28	Operating principle / construction LS28: throughbeam photoelectric sensor transmitter LE28: throughbeam photoelectric sensor receiver ET28: energetic diffuse reflection sensor FT28: diffuse reflection sensor with fading PRK28: retro-reflective photoelectric sensor with polarization filter
d	Light type n/a: red light I: infrared light
Е	Preset range (optional) n/a: operating range acc. to data sheet xxxF: Preset range [mm]
F	Equipment 3: teach-in via button

## Part number code



GG	Switching output / function (OUT1 = pin 4, OUT2 = pin 2):  2: NPN transistor output, light switching N: NPN transistor output, dark switching 4: PNP transistor output, light switching P: PNP transistor output, dark switching 9: deactivation input (deactivation with high signal) D: Input for transmitter deactivation (deactivation with LOW signal) X: pin not used
НН	Electrical connection n/a: cable, standard length 2000 mm, 4-wire 200-M8: cable, length 200 mm with M8 connector, 4-pin, axial (plug) 200-M12: cable, length 200 mm with M12 connector, 4-pin, axial (plug)

#### Note



## **Notes**



### Observe intended use!



- \$ This product is not a safety sensor and is not intended as personnel protection.
- Only use the product in accordance with its intended use.

## For UL applications:



- 🔖 For UL applications, use is only permitted in Class 2 circuits in accordance with the NEC (National Electric Code).
- These proximity switches shall be used with UL Listed Cable assemblies rated 30V, 0.5A min, in the field installation, or equivalent (categories: CYJV/ CYJV7 or PVVA/PVVA7)

## **Further information**

• Sum of the output currents for both outputs, 50 mA for ambient temperatures > 40  $^{\circ}$ C

## **Accessories**

## Connection technology - Connection cables

Part no.	Designation	Article	Description
50130652	KD U-M12-4A-V1- 050	Connection cable	Connection 1: Connector, M12, Axial, Female, A-coded, 4-pin Connector, LED: No Connection 2: Open end Shielded: No Cable length: 5.000 mm Sheathing material: PVC

## **Accessories**



Part no.	Designation	Article	Description
50130690	KD U-M12-4W-V1- 050	Connection cable	Connection 1: Connector, M12, Angled, Female, A-coded, 4 -pin Connector, LED: No Connection 2: Open end Shielded: No Cable length: 5.000 mm Sheathing material: PVC

## Mounting technology - Mounting brackets

	Part no.	Designation	Article	Description
44444	50124651	BT 205M-10SET	Mounting device set	Design of mounting device: Angle, L-shape Fastening, at system: Through-hole mounting Mounting bracket, at device: Screw type Type of mounting device: Rigid Material: Metal

## Mounting technology - Rod mounts

0	'	0,		
	Part no.	Designation	Article	Description
	50117255	BTU 200M-D12	Mounting system	Design of mounting device: Mounting system Fastening, at system: For 12 mm rod, Sheet-metal mounting Mounting bracket, at device: Screw type, Suited for M3 screws Type of mounting device: Clampable, Adjustable, Turning, 360° Material: Metal
Offi	50117490	BTU D18M-D12	Mounting system	Design of mounting device: Mounting system Fastening, at system: Through-hole mounting Mounting bracket, at device: Screw type Type of mounting device: Clampable, Adjustable, Turning, 360° Material: Metal

### Note

